Illustrative Mathematics

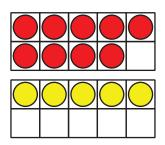
Grade 1 Unit 3 Lesson 18 CC BY 2021 Illustrative Mathematics®

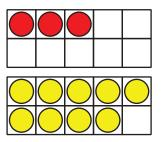
Unit 3 Lesson 18: Patterns in Addition

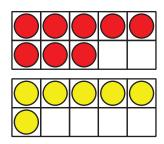
WU How Many Do You See: More Double 10-frames (Warm up)

Student Task Statement

How many do you see? How do you see them?







1 Expression Match

Student Task Statement

- 1. Take out all the expression cards that have the number 10.
- 2. Mix up the rest of the cards.
- 3. Pick a card.
- 4. Place the card under the expression with 10 that it is equal to.



2 Compare and Connect: Gallery Walk

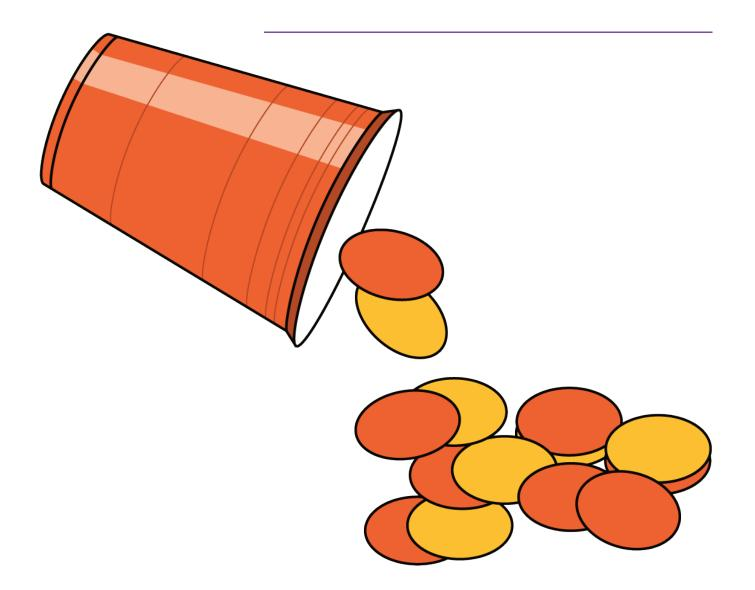
Student Task Statement

3 Centers: Choice Time

Student Task Statement

Choose a center.

Shake and Spill



Compare



Number Puzzles