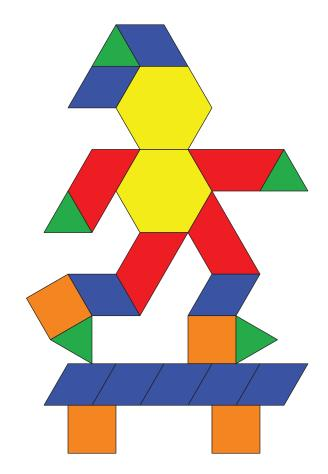


## **Lesson 6: Compose and Decompose Shapes**

• Let's make shapes with equal-size smaller shapes.

## Warm-up: Notice and Wonder: A Picture of Shapes

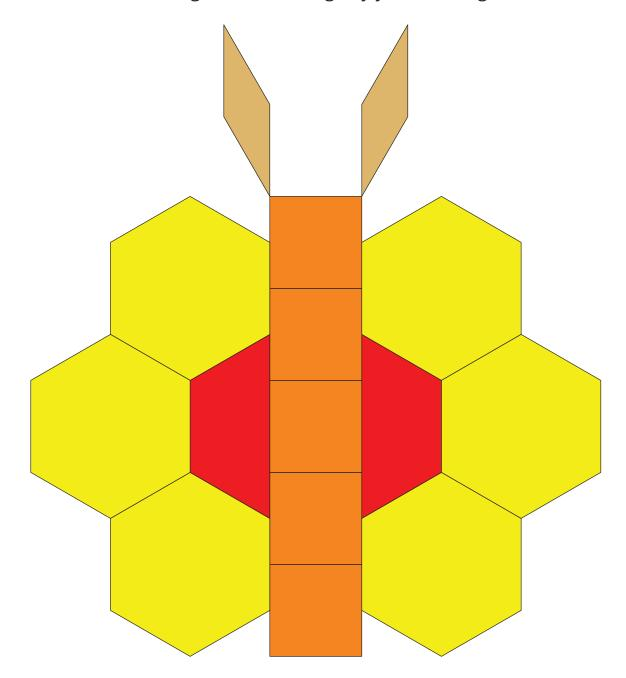
What do you notice? What do you wonder?





## **6.1: Many Ways to Compose Shapes**


Mai used pattern blocks to make this design. Work with a partner to make the same design without using any yellow hexagons.





## **6.2: Compose Shapes with Equal-size Pieces**

What is the same? What is different?



- Compose 3 different shapes using 2, 3, or 4 of the same equal-size shape.
- Show the outline of each block on the grid paper.
- Name each shape and explain how you composed it.

1.	. I used	
	to compose a	·
2.	. I used	
	to compose a	·
3.	. I used	
	to compose a	