

Lesson 9: Use a Protractor to Measure Angles

Standards Alignments

Addressing 4.MD.C.5.a, 4.MD.C.5.b, 4.MD.C.6, 4.MD.C.7, 4.NBT.B.5

Teacher-facing Learning Goals

Student-facing Learning Goals

- Recognize that 1 degree is a measurement of a $\frac{1}{360}$ turn through a full circle.
- Use tools to measure angles.

• Let's use some tools to measure angles.

Lesson Purpose

The purpose of this lesson is for students to understand 1° as a measurement of a turn through $\frac{1}{360}$ of a circle and to use a protractor to measure angles.

Before this lesson, students have compared and measured angles using informal tools (analog clocks) and reference angles, all of which were multiples of 5° or multiples of 10° . In this lesson, students transition to measuring angles in units of 1° .

Students then make sense of one-degree angles in terms of a fraction of a 360° turn and are introduced to the **protractor** as a tool of measurement. They make sense of the numbers on the tool and how 1° angles are shown. They learn to read the measurement of angles whose vertices have been pre-aligned to the center point of a protractor.

Students will continue to add new vocabulary to their personal word walls. In the next lesson, students will further develop their ability to use a protractor by measuring a variety of angles with less support.

Access for:

Students with Disabilities

Action and Expression (Activity 2)

S English Learners

MLR2 (Activity 1)

Instructional Routines

MLR1 Stronger and Clearer Each Time (Activity 2), True or False (Warm-up)

Materials to Gather

Protractors: Activity 1



Lesson Timeline

Warm-up	10 min
Activity 1	15 min
Activity 2	20 min
Lesson Synthesis	10 min
Cool-down	5 min

Teacher Reflection Question

The first two activities offered opportunities for students to take multiple solution paths. Were all unique perspectives or strategies heard? Which students were able to share their ideas? Which didn't get a chance? How can their voices be added into the conversation tomorrow?

Cool-down (to be completed at the end of the lesson)

① 5 min

Measure the Angles

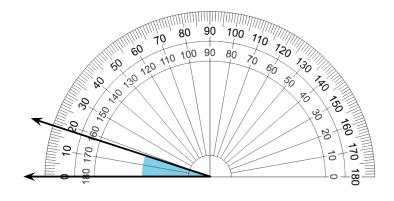
Standards Alignments

Addressing 4.MD.C.5.b, 4.MD.C.6, 4.MD.C.7

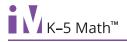
Student-facing Task Statement

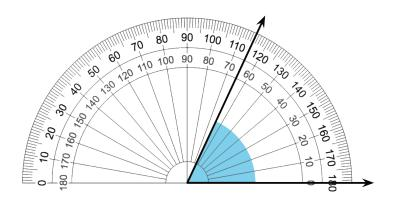
- 1. An angle is composed of seventeen 1° angles. How many degrees is the angle?
- 2. What is the measurement of each angle?

a.



b.





Student Responses

- 1. 17°
- 2. a. 18°
 - b. 65°