Illustrative Mathematics

Grade 5 Unit 8 Lesson 13 CC BY 2021 Illustrative Mathematics®

Unit 8 Lesson 13: Multiply Fractions Game Day

WU Number Talk: Multiply One Third (Warm up)

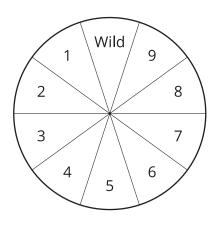
Student Task Statement

Find the value of each expression mentally.

- $\frac{1}{3} \times 3$
- $\frac{1}{3} \times 4$
- $\frac{1}{3} \times \frac{6}{3}$
- $\frac{1}{3} \times \frac{1}{4}$

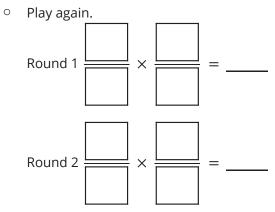
1 Fraction Multiplication Compare

Student Task Statement



- 1. Use the directions to play Fraction Multiplication Compare with your partner.
 - Spin the spinner.
 - Write the number you spun in one of the empty blank boxes. Once you write a number, you cannot change it.
 - Player two spins and writes the number on their game board.
 - Continue taking turns until all four blank boxes are filled.
 - Multiply your fractions.

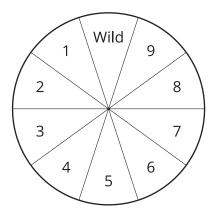
• The player with the greatest product wins.



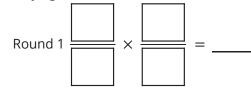
2. What strategy do you use to decide where to write the numbers?

2 Fraction Multiplication Compare Round 2

Student Task Statement



- 1. Use the directions to play Fraction Multiplication Compare with your partner.
 - Spin the spinner.
 - Write the number you spun in one of the four blank boxes.
 - Player two spins and writes the number on their game board.
 - Continue taking turns until all four blank boxes are filled.
 - Multiply your fractions.
 - The player with the smallest product wins.
 - Play again.





2. What strategy did you use to choose where to write the numbers?