

Lesson 16: Write Comparisons with Symbols

• Let's use symbols to write comparisons.

Warm-up: Notice and Wonder: 49 and 45

What do you notice? What do you wonder?

- 49 > 45
- 45 < 49



16.2: Make the Statement True

1. Compare the numbers.

Write <, >, or = in each blank.

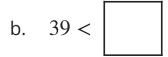
Then read the comparison statement.

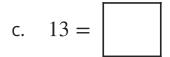


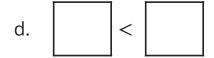


2. Fill in each box with a number to make each statement true.









e. >