


Lesson 9: My Own Flag

• Let's design our own flag.

Warm-up: Notice and Wonder

What do you notice? What do you wonder?








9.1: Principles of Flag Design

1. Your teacher will assign you a principle of flag design. With your partner, discuss what the principle means. Why is the principle important for flag design?


Principles of Good Flag Design

- a. Keep It Simple
- b. Use Meaningful Symbolism
- c. Use 2 to 3 Basic Colors
- d. No Lettering or Seals
- e. Be Distinctive or Be Related
- 2. For each flag from the warm up, explain or show how the flag represents the principles of flag design.

a.



b.





9.2: My Flag

- 1. Design your flag.
- 2. Imagine you are making your flag with fabric. About how much of each color fabric will you need in square inches?
- 3. Switch flags with a partner.
- 4. Describe the meaning of each symbol and color you used.
- 5. How do you see each of the design principles in your partner's flag?