## Lesson 23: Use a Ten to Subtract

• Let's use 10 to help us subtract.

## Warm-up: Number Talk: Subtract to Make 10

Find the value of each expression mentally.

- 17 **-** 8
- 17 9



## 23.1: Number Card Subtraction with 10-frames

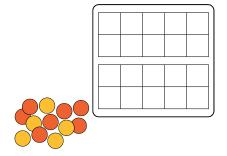
- 1. Choose a teen number card.
- 2. Build the number on 10-frames.
- 3. Choose a number card to subtract.
- 4. Find the difference.
- 5. Write an equation.

My equations:



Pick your favorite equation.

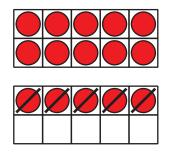
Show how you found the value of the difference using drawings, numbers, or words.





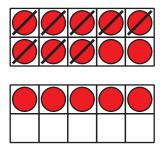
## 23.2: Diego and Andre Find the Difference

Diego is playing Number Card Subtraction. He started with 15 and then picked an 8. He started out by doing this:



What could Diego do next to find the difference?

Andre was also finding the value of 15 - 8. He started out by doing this:



What could Andre do next to find the difference?



Find the value of each difference using Diego's way or Andre's way.

1.14 – 5

Show your thinking using drawings, numbers, or words.

2.13 – 6

Show your thinking using drawings, numbers, or words.