

#### **Grade 2 Unit 7**

Lesson 3

CC BY 2021 Illustrative Mathematics®

# Unit 7 Lesson 3: Count on or Count Back to Subtract

#### **WU Number Talk: Tens and Hundreds (Warm up)**

Student Task Statement

Find the value of each expression mentally.

- 120 + 20
- 120 + 200
- 124 + 30
- 124 + 300

### 1 Jump Back, Back, Back

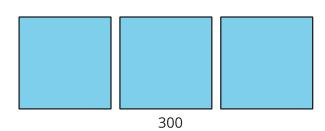
Student Task Statement

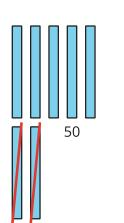
Jada and Andre found the value of 375 - 24.

Here is their work.

Jada's Work

$$375 - 24 = 351$$



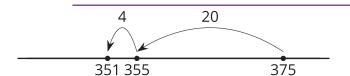


Andre's Work

$$375 - 20 = 355$$

$$355 - 4 = 351$$

$$375 - 24 = 351$$



What do you notice? What do you wonder?

1. Try Andre's way to find the value of 189-73.

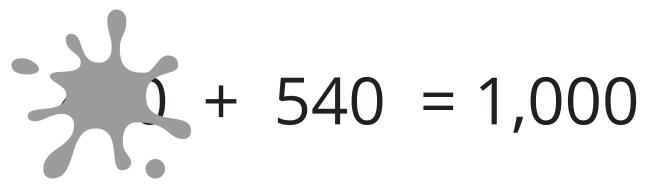
Show your thinking. Use a number line if it helps.

2. Find the value of 647 - 46 in your own way.

Show your thinking. Use a number line if it helps.

## 2 Who Spilled Paint?

Images for Launch



#### Student Task Statement

Oh no! Diego spilled paint on his paper and now he can't see all the numbers. Find the number hidden by the paint.

Find the number that makes each equation true.

- 1. \_\_\_\_\_
- 2. \_\_\_\_\_
- 3. \_\_\_\_\_
- 4. \_\_\_\_\_
- 5. \_\_\_\_\_