Unit 7 Lesson 1: Lines, Angles, and Curves

1 Notice and Wonder: Lines and Angles (Warm up)

Student Task Statement

What do you notice? What do you wonder?



2 The Defining Moment

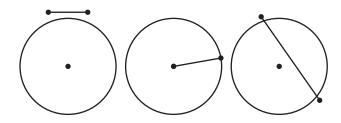
Student Task Statement

1. The images show some line segments that are **chords** and some segments that are not chords.

chords

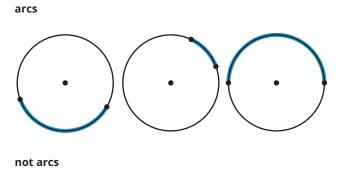



not chords



Write a definition of a chord.

2. The images show some highlighted objects that are **arcs**, and some highlighted objects that are not arcs.

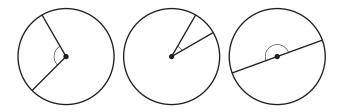




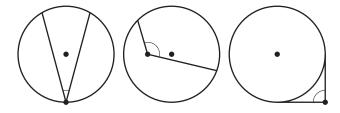
Write a definition of an arc.

3. The images show some angles that are **central angles**, and some that are not.

central angles



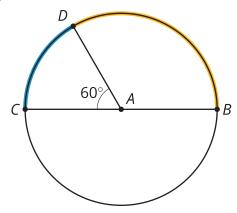
not central angles



Write a definition of a central angle.

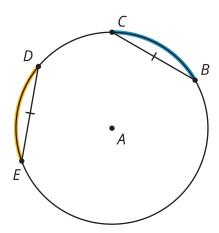
3 Arcs, Chords, and Central Angles

Images for Launch



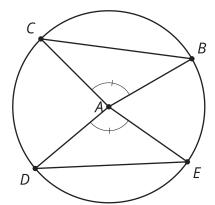
Student Task Statement

The image shows a circle with 2 congruent chords.



- 1. Draw the central angles associated with the highlighted arcs from D to E and B to C.
- 2. How do the measures of the 2 central angles appear to compare? Prove that this observation is true.
- 3. What does this tell you about the measures of the highlighted arcs from D to E and B to C? Explain your reasoning.

Activity Synthesis



Images for Activity Synthesis

