

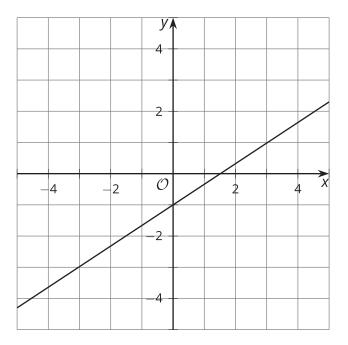
## **Lesson 5: Function Representations**

• Let's examine different representations of functions.

## **5.1: Notice and Wonder: Representing Functions**

What do you notice? What do you wonder?

$$f(x) = \frac{2}{3}x - 1$$



x	у
-1	$-\frac{5}{3}$
0	-1
1	$-\frac{1}{3}$
2	$\frac{1}{3}$
3	1



## 5.2: A Seat at the Tables

Use the equations to complete the tables.

1. 
$$y = 3x - 2$$

x	у
1	
3	
-2	

2. 
$$y = 5 - 2x$$

x	у
0	
3	
5	

$$3. \ y = \frac{1}{2}x + 2$$

х	у
-4	
3	
6	



4.

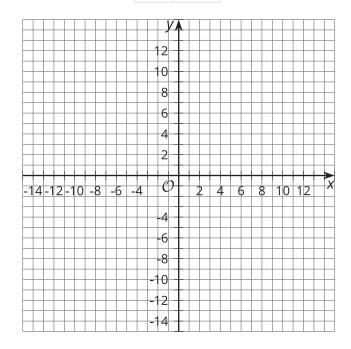
х	y = 2x - 10
3	
7	
-8	

## **5.3: Function Finder**

1. Use the values in the table to graph a possible function that would have the values in the table.

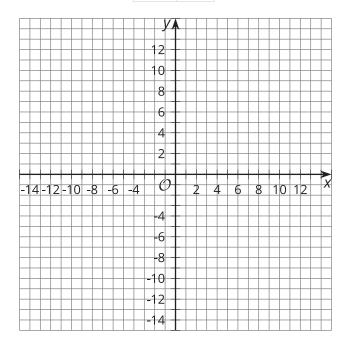
a.

х	У
1	3
2	5
3	7
5	11



b.

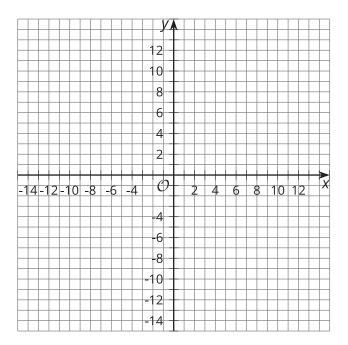
х	у
-2	0
0	1
2	2
4	3



c.

x	У
-2	14
-1	12
1	8
2	6





- 2. For each of the tables and graphs, write a linear equation (like y = ax + b) so that the table can be created from the equation.
- 3. Invent your own linear equation. Then, create a table or graph, including at least 4 points, to trade with your partner. After getting your partner's table or graph, guess the equation they invented.