

#### **Grade 2 Unit 4**

Lesson 1

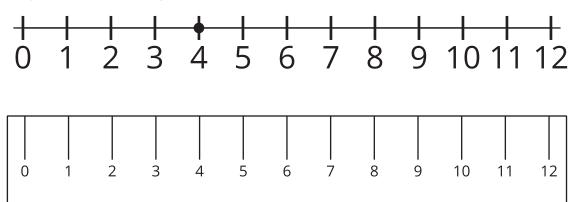
CC BY 2021 Illustrative Mathematics®

# Unit 4 Lesson 1: Whole Numbers on the Number Line

## **WU Notice and Wonder: Rulers and Number Lines (Warm up)**

Student Task Statement

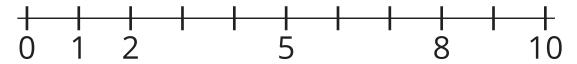
What do you notice? What do you wonder?



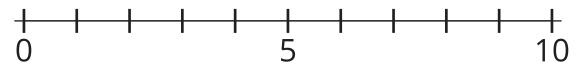
### 1 What is a Number Line?

Student Task Statement

1. Label each tick mark with the number it represents.



- 2. Locate 6 on the number line. Mark it with a point.
- 3. Locate a number on the number line that is greater than 6. Mark it with a point.
- 4. Label each tick mark with the number it represents.



5. Locate 9 on the number line. Mark it with a point.

6. Locate a number on the number line that is less than 9. Mark it with a point.

### 2 Make Your Own Number Line

## Student Task Statement

- 1. Make a number line that goes from 0 to 20.
- 2. Locate 13 on your number line. Mark it with a point.
- 3. Locate 3 on your number line. Mark it with a point.
- 4. Compare your number line with your partner's.