

Grade 1 Unit 4

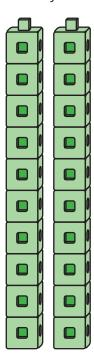
Lesson 3 CC BY 2021 Illustrative Mathematics®

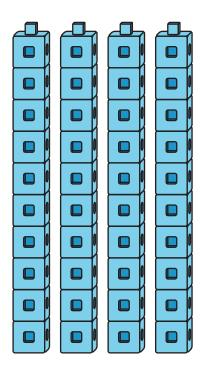
Unit 4 Lesson 3: Addition and Subtraction with Tens

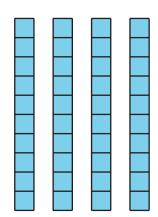
WU How Many Do You See: Groups of 10 (Warm up)

Student Task Statement

How many do you see? How do you see them?







1 How Many Tens Now?

Student Task Statement

1. a. Show 1 ten.

Add a ten.

How many do you have now?

b. Add another ten.

How many do you have now?

Show your thinking using drawings, numbers, or words.

c. Add another ten.

How many do you have now?

Show your thinking using drawings, numbers, or words.

d. Add another ten.

How many do you have now?

Show your thinking using drawings, numbers, or words.

e. Add another ten.

How many do you have now?

Show your thinking using drawings, numbers, or words.

f. Add another ten.

How many do you have now?

Show your thinking using drawings, numbers, or words.

g. Add another ten.

How many do you have now?

Show your thinking using drawings, numbers, or words.

h. Add another ten.

How many do you have now?

Show your thinking using drawings, numbers, or words.

2. a. Show 9 tens

Take away a ten.

How many do you have now?

Show your thinking using drawings, numbers, or words.

b. Take away another ten.

How many do you have now?

Show your thinking using drawings, numbers, or words.

c. Take away another ten.

How many do you have now?

Show your thinking using drawings, numbers, or words.

d. Take away another ten.

How many do you have now?

Show your thinking using drawings, numbers, or words.

e. Take away another ten.

How many do you have now?

Show your thinking using drawings, numbers, or words.

f. Take away another ten.

How many do you have now?

Show your thinking using drawings, numbers, or words.

g. Take away another ten.

How many do you have now?

Show your thinking using drawings, numbers, or words.


h. Take away another ten.

How many do you have now?

Show your thinking using drawings, numbers, or words.

2 Introduce Five in a Row, Add or Subtract 10

Student Task Statement



Record your favorite round.

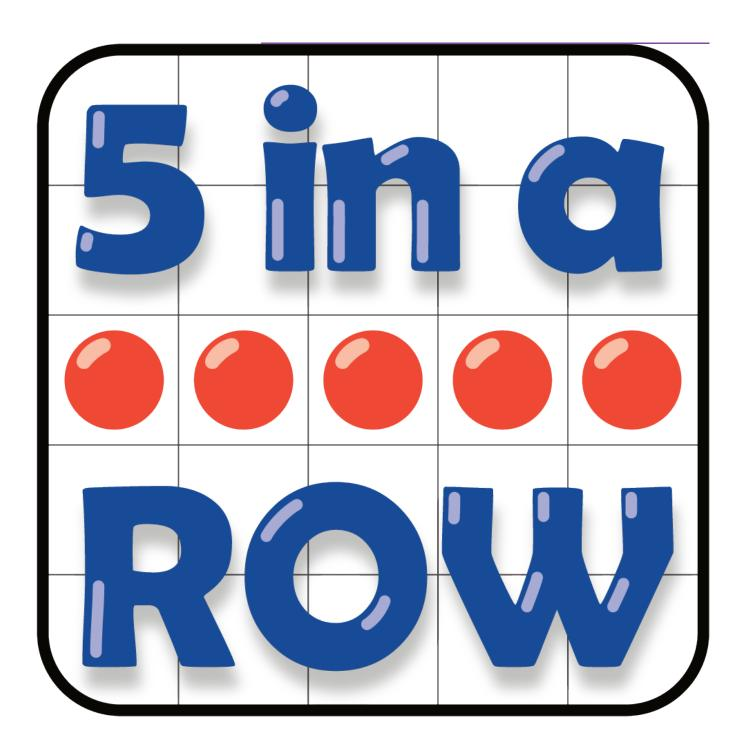
Show your thinking using drawings, numbers, or words.

3 Centers: Choice Time

Student Task Statement

Choose a center.

Five in a Row



How Close?



Number Puzzles

14 = 8 +