Illustrative Mathematics

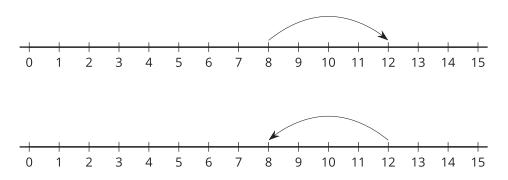
Grade 2 Unit 4 Lesson 7 CC BY 2021 Illustrative Mathematics®

Unit 4 Lesson 7: Addition and Subtraction on the Number Line

WU Notice and Wonder: Jumps on the Number Line (Warm up)

Student Task Statement

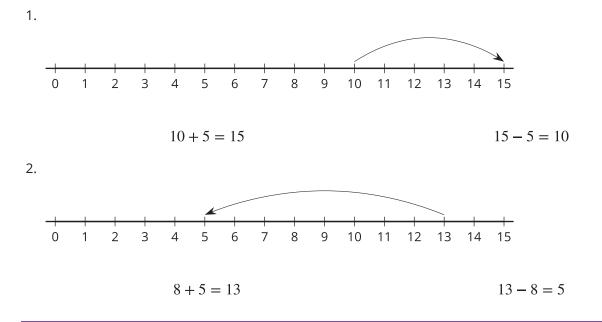
What do you notice? What do you wonder?

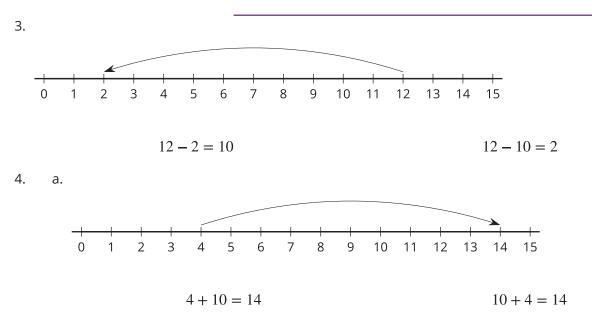


1 Add and Subtract

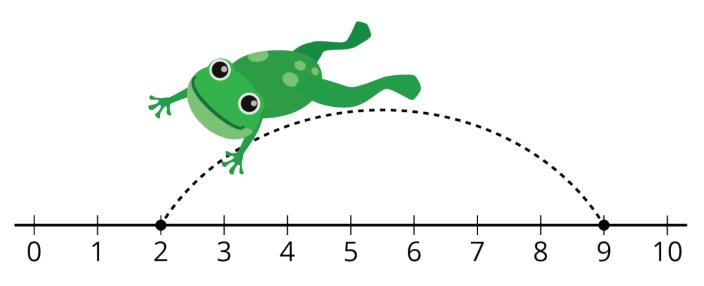
Student Task Statement

Circle the equation represented on the number line.





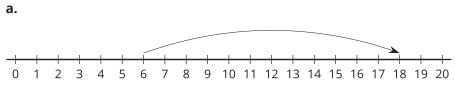
b. Explain why the other equation doesn't match this number line.



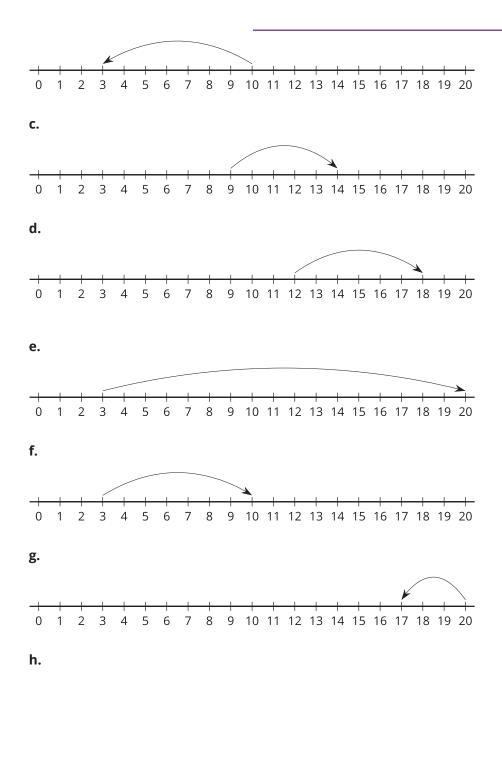
2 Number Lines and Equations

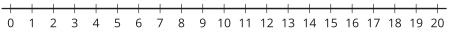
Student Task Statement

- 1. Cut out the equations.
- 2. Paste each equation next to the number line that represents it.
- 3. Paste the equation that didn't have a match and represent it on a number line.



b.





3 + 7 = 10	10 - 7 = 3	12 + 6 = 18	6 + 12 = 18
14 - 5 = 9	9 + 5 = 14	20 - 3 = 17	3 + 17 = 20