

Grade 1 Unit 6

Lesson 6

CC BY 2021 Illustrative Mathematics®

Unit 6 Lesson 6: Measure with Paper Clips

WU Estimation Exploration: Length of the Desk (Warm up)

Student Task Statement

How long is the desk?

Record an estimate that is:

too low	about right	too high

1 Measure with Paper Clips

Student Task Statement


2 Measure Our Workbook

Student Task Statement

Circle whether you agree or disagree with each student.


Explain why you agree or disagree.

1



Andre says that his student workbook is 5 paper clips long.


	Agree		Disagree
2.	I	because _	



Tyler says the workbook is 7 paper clips long.

Agree	Disagree
I	because

3.



e says the workbook	s 8 paper clips long.
e	Disagree
because _	
sure Strips of Tap	pe
t Task Statement	
er clips to measure e	ach strip of tape.
length of Tape A is	paper clips.
length of Tape B is	paper clips.
length of Tape C is	paper clips.
length of Tape D is $_$	paper clips.
length of Tape E is	paper clips.
length of Tape F is	paper clips.
	e says the workbook is ebecause _ sure Strips of Tap t Task Statement er clips to measure eachength of Tape A is length of Tape B is length of Tape D is length of Tape E is length of Tape F is length of Tape F is