Illustrative Mathematics

Grade 1 Unit 6 Lesson 12 CC BY 2021 Illustrative Mathematics®

Unit 6 Lesson 12: Compare Measurements

WU Notice and Wonder: 6, 8, and 14 (Warm up)

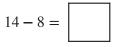
Student Task Statement

What do you notice? What do you wonder?

6 + 8 = 14

8 + 6 = 14

14 - 6 = 8



1 Friendship Bracelets

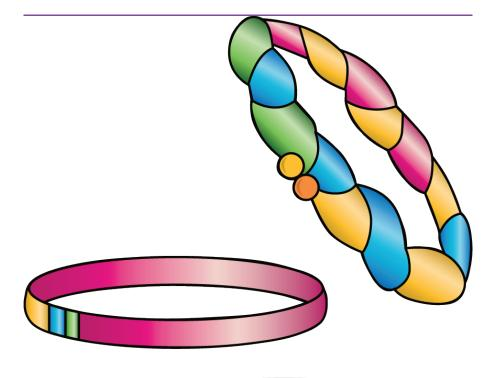
Student Task Statement

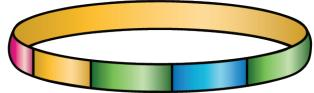
Priya and Han are comparing the lengths of their friendship bracelets. Han's bracelet is 14 cubes long.

The length of Priya's bracelet is 4 cubes fewer than Han's bracelet.

How long is Priya's bracelet?

Show your thinking using drawings, numbers, or words.





2 Same Bracelets, Different Story

Student Task Statement

Han's bracelet is 4 cubes longer than Priya's bracelet.Priya's bracelet is 10 cubes long.How long is Han's bracelet?Show your thinking using drawings, numbers, or words.

3 Introduce Write Numbers, Numbers to 120 by 1

Student Task Statement