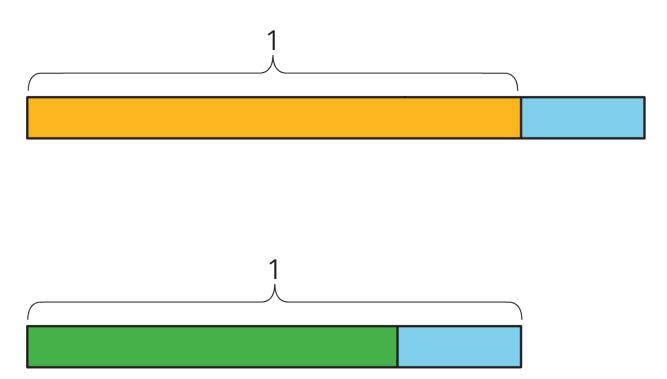
Unit 4 Lesson 4: Half as Much Again

1 Notice and Wonder: Tape Diagrams (Warm up)

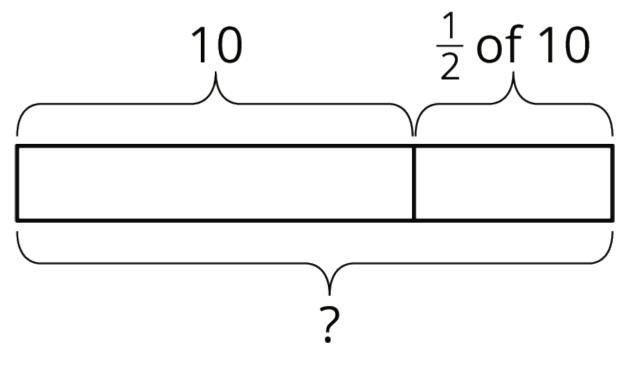
Student Task Statement

What do you notice? What do you wonder?



2 Walking Half as Much Again

Images for Launch



Student Task Statement

- 1. Complete the table to show the total distance walked in each case.
 - a. Jada's pet turtle walked 10 feet, and then half that length again.
 - b. Jada's baby brother walked 3 feet, and then half that length again.
 - c. Jada's hamster walked 4.5 feet, and then half that length again.
 - d. Jada's robot walked 1 foot, and then half that length again.
 - e. A person walked *x* feet and then half that length again.

initial distance	total distance
10	
3	
4.5	
1	
x	

- 2. Explain how you computed the total distance in each case.
- 3. Two students each wrote an equation to represent the relationship between the initial distance walked (x) and the total distance walked (y).

• Mai wrote
$$y = x + \frac{1}{2}x$$
.

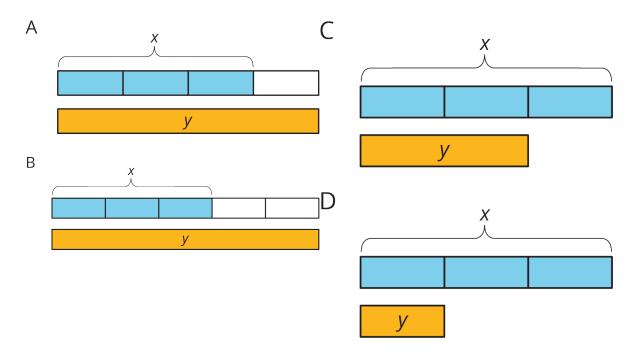
• Kiran wrote $y = \frac{3}{2}x$.

Do you agree with either of them? Explain your reasoning.

3 More and Less

Student Task Statement

1. Match each situation with a diagram. A diagram may not have a match.



- $^{\circ}$ Han ate *x* ounces of blueberries. Mai ate $\frac{1}{3}$ less than that.
- ° Mai biked x miles. Han biked $\frac{2}{3}$ more than that.
- ° Han bought x pounds of apples. Mai bought $\frac{2}{3}$ of that.
- 2. For each diagram, write an equation that represents the relationship between x and y.
 - a. Diagram A:
 - b. Diagram B:
 - c. Diagram C:
 - d. Diagram D:
- 3. Write a story for one of the diagrams that doesn't have a match.

4 Card Sort: Representations of Proportional Relationships (Optional)

Student Task Statement

Your teacher will give you a set of cards that have proportional relationships represented three different ways: as descriptions, equations, and tables. Mix up the cards and place them all face-up.

- 1. Take turns with a partner to match a description with an equation and a table.
 - a. For each match you find, explain to your partner how you know it's a match.
 - b. For each match your partner finds, listen carefully to their explanation, and if you disagree, explain your thinking.
- 2. When you agree on all of the matches, check your answers with the answer key. If there are any errors, discuss why and revise your matches.