

Grade 2 Unit 6

Lesson 4

CC BY 2021 Illustrative Mathematics®


Unit 6 Lesson 4: Solid Shapes


WU Notice and Wonder: What is That Shape? (Warm up)

Student Task Statement


What do you notice? What do you wonder?

Α





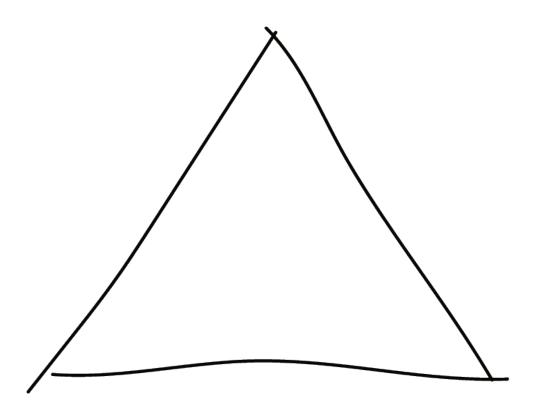
C D

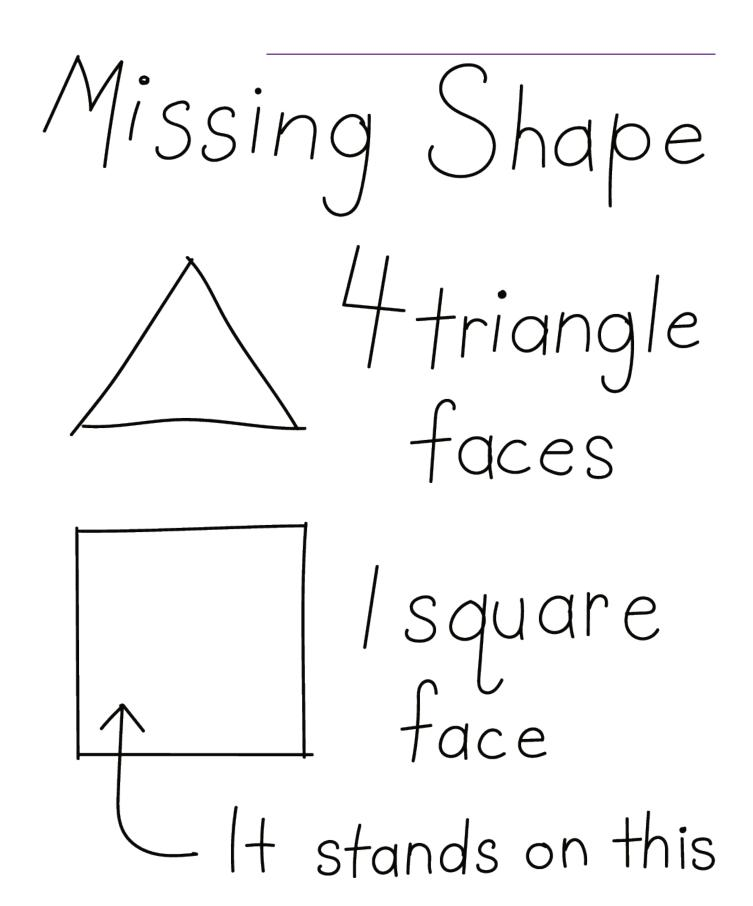


1 What is the Missing Shape?

Images for Launch

Missing Shape





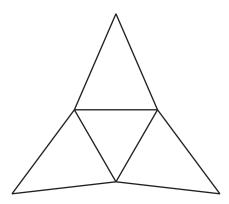
Student Task Statement

Make a poster to describe your solid shape. Use words, numbers, and drawings to help other groups name

your shape.

2 Sort and Build Solid Shapes

Images for Launch



Student Task Statement

- 1. Sort your shape design cards into groups. Be prepared to describe how you sort the cards.
- 2. Match one of your cards to a solid shape. Explain your match.
- 3. Which shape designs could be folded to make cubes? Explain.
- 4. Your teacher will give you 2 shape designs. Fold the shape designs to make cubes. Compare your cube with your partner's cube.

Activity Synthesis

